

Similarity Checker 'turn it in' Guide for self-checking

<Contents>

- Turn it in ?
- Create an Account
- Submitting a Paper
- <u>Viewing Originality Reports</u>



Turn it in?

- www.turnitin.com lacksquare
- Turn it in is a similarity checking program to check originality of students' works and prevent plagiarism.
- It compares papers against Internet pages, \bullet subscription repository of periodicals, journals, publications and repository of previously submitted papers.



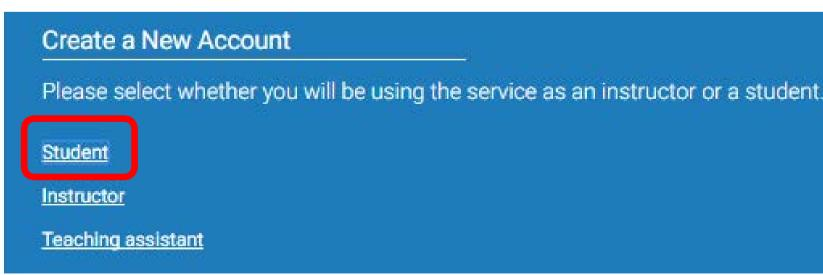




Turn it in Quick Start Training Video (English) https://youtu.be/AC3GB-FOMvY

Create an Account: Self-Checking

- Turn it in (<u>www.turnitin.com</u>) \rightarrow <u>Create Account</u> $(\mathbf{1})$
- (2) Create a New Account \rightarrow <u>Student</u>
- 3 Enter a given Class ID/Enrollment Key and your information **X Class ID** : 20650729 Enrollment : cnu3541 ※e-mail Address (= turn it in account): Enter your Chonnam National University-mail (Highly recommended)



turnitin

Create a User Profile

Have You Ever Used Turnitin?

If you've used Turnitin before, you can use the same email and password to log in. You can keep all your papers and grades together, even if you're now in a different class or a different school!

Email address

Password (Login to Turnitin)

Forgot your password? Click here

Create a New Account

Please select whether you will be using the service as an instructor or a student.

Student

eaching assistant

Login

Submitting a Paper

Select a class for self-check $(\mathbf{1})$

Chonnar	n National University				클래스 추가	Class Portfo
				모든 문제소 안료된 일레스	활성화된 클래스	This is your cl
20650729	2019 전남대학교 (2019 Chonnam National University)	發盘	2019년 03월 06일	2020년 12월 31일		assignment. Tr

Ж	A
stu	d
che	ЭС

2

Self Check-

Self Check-

Self Check-

Self Check-

Click the Submit button to upload a file

	UNIST Administrator	User Info Messages	Student v Englisl	h ▼ ⑦ Help Logout
itin				
lio Peer Review My Grades Discu	ssion Calendar			
: HOME > SELF CHECK FOR STUDENT (UNDERGRAD	DUATE & GRADUATE)			
	Class Homepage			
ass homepage. To submit to an assignment click on th an be made to the assignment. If resubmissions are a o view the paper you have submitted, click the "View" by clicking the "View" button. Assignment Inbox: Se	allowed the submit button v	will read "Resubmit" after ient's post date has passe	you make your first sul ed, you will also be able	bmission to the
	Info	Similarity		
1 (NOT store in the turnitin repository)	0		Submit	View
2 (NOT store in the turnitin repository)	0		Submit	View
3 (NOT store in the turnitin repository)	0		Submit	View
4 (NOT store in the turnitin repository)	0		Submit	View

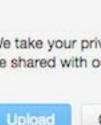
All files for self-check will not be stored in the turn it in dent paper repository. It means your paper will not be cked against other students' submissions.

Submitting a Paper

3 Upload your paper

- Requirements for file upload : Less than 40MB, at least 20 words of text, Maximum paper length is 400 pages
- File types allowed lacksquare: Microsoft Word, Excel, PowerPoint, WordPerfect, PostScript, PDF, HTML, RTF, OpenOffice (ODT), Hangul (HWP), Google Docs, and plain text

First name
Graduate Scho
Last name
Ajou University
Submission title
What can I subn
Choose the file y
Choose from
Choose





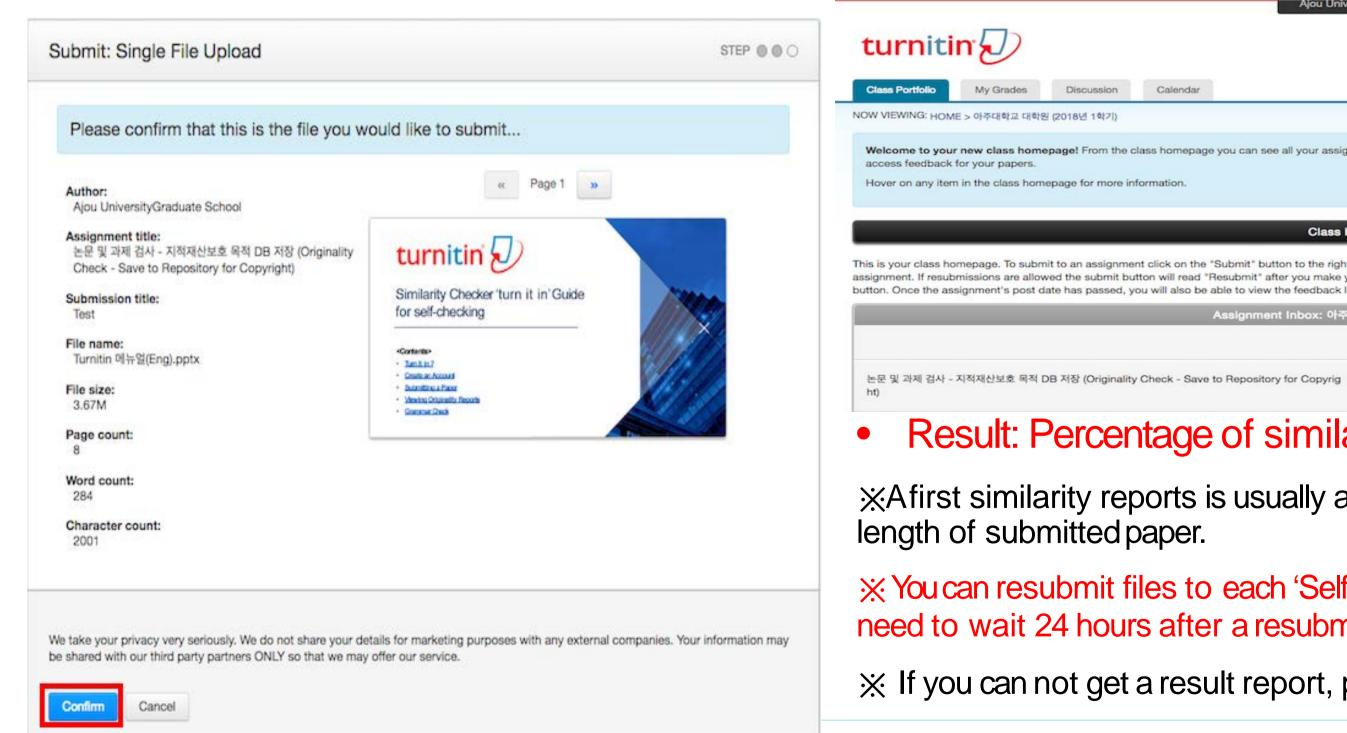
ubmit: Single File Upload -	STEP OC
irst name	
Graduate School	
ast name	
Ajou University	
ubmission title	
Vhat can I submit?	
hoose the file you want to upload to Turnitin:	
Choose from this computer	
Choose from Dropbox	
Choose from Google Drive	

We take your privacy very seriously. We do not share your details for marketing purposes with any external companies. Your information may be shared with our third party partners ONLY so that we may offer our service.

Cancel

Submitting a Paper

Confirming your submission $(\mathbf{4})$



(5)

Discussion



Viewing a similarity report Calendar Welcome to your new class homepage! From the class homepage you can see all your assignments for your class, view additional assignment information, submit your work, and **Class Homepage** This is your class homeoage. To submit to an assignment click on the "Submit" button to the right of the assignment name. If the Submit button is graved out, no submissions can be made to the assignment. If resubmissions are allowed the submit button will read "Resubmit" after you make your first submission to the assignment. To view the paper you have submitted, click the "View" button. Once the assignment's post date has passed, you will also be able to view the feedback left on your paper by clicking the "View" button. Assignment Inbox: 아주대학교 대학원 (2018년 1학기 Info Date Similarity Start 09-Sep-2017 12:00PM View 🛃 0 Due 31-Dec-2018 4:46AM 18% Resubmit

Result: Percentage of similarity

XAfirst similarity reports is usually available in 5~10 minutes, it depends on the

4:46AM

X You can resubmit files to each 'Self-Check' menu. After 3 resubmissions, you will need to wait 24 hours after a resubmission to see a new Similarity Report.

X If you can not get a result report, please contact the library.

Post 31-Dec-2018

Viewing Originality Reports

